

Jeffrey L. Stoll, MPH Public Health & Environment Consulting, LLC

SAFETY AND INJURY PREVENTION



- Discuss the impacts of CCDBG Act of 2014 on health and safety requirements
- Participants will learn about current safety issues
- How to prevent and respond to these issues in their centers

New CCDBG Act of 2014 Requirements

- Establish health and safety requirements in 10 different topic areas.
- Child care providers must receive pre-service and ongoing training on such topics.
- Conduct criminal background checks for all child care staff members, including staff members who don't care directly for children.
- Certify child care providers will comply with child abuse reporting requirements.
- Conduct pre-licensure and annual unannounced inspections of licensed CCDF providers and annual inspections of license-exempt CCDF providers.
- Establish qualifications and training for licensing inspectors and appropriate inspector-to-provider ratios.
- Have standards for CCDF providers regarding group size limits and appropriate child-to-provider ratios based on the age of children in child care.
- Emergency preparedness planning and statewide disaster plans for child care.

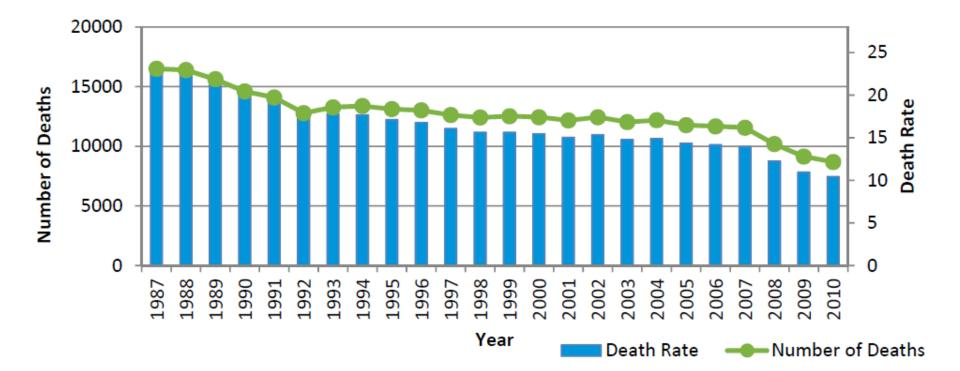
Reauthorization Categories

- Environmental hazards
- Disease Control
- Safe sleeping
- Medication
- Food safety
- Abuse
- Emergency preparedness
- Hazardous materials
- Safe transportation
- First aid
- Supervision
- Training in all the above!

5 Leading Causes of Death

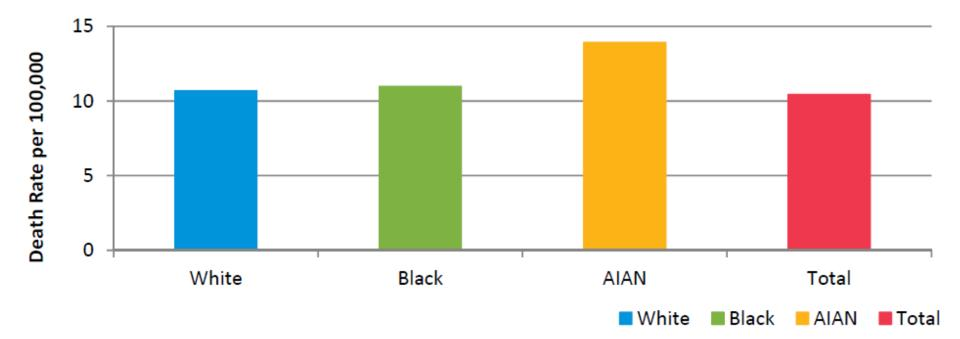
Rank	Age <1	Ages 1-4	Ages 5-9	Ages 10-14	Ages 15-19
1	Suffocation	Drowning	MV Traffic	MV Traffic	MV Traffic
	905 (81.5%)	436 (31.3%)	354 (46.7%)	452 (51.1%)	2,895 (63.8%)
2	MV Traffic	MV Traffic	Drowning	Drowning	Poisoning
	76 (6.8%)	343 (24.6%)	134 (17.7%)	117 (13.2%)	744 (16.4%)
3	Drowning	Fire/burn	Fire/burn	Suffocation	Drowning
	39 (3.5%)	151 (10.8%)	89 (11.7%)	48 (5.4%)	301 (6.6%)
4	Fire/burn	Suffocation	Suffocation	Fire/burn	Other Land
	22 (2.0%)	134 (9.6%)	31 (4.1%)	46 (5.2%)	Transport
					104 (2.3%)
5	Environment	Pedestrian,	Other Land	Other Land	Pedestrian,
	22 (2.0%)	Other	Transport	Transport	Other
		103 (7.4%)	26 (3.4%)	42 (4.7%)	73 (1.6%)

Unintentional Injury Fatalities & Death Rate (19 years and under)

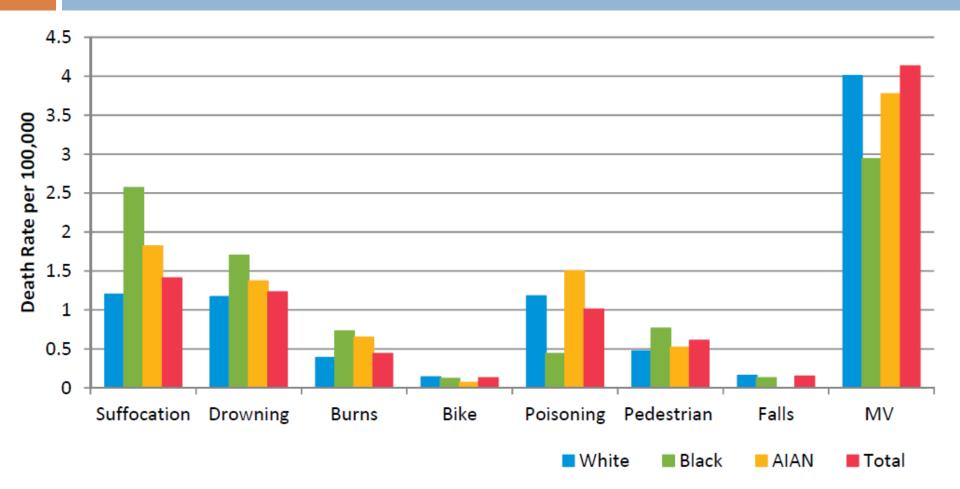


NOTE: Between 1987 and 2010

Unintentional Injury Rate by Race



Unintentional Injury Rate by Race and Risk

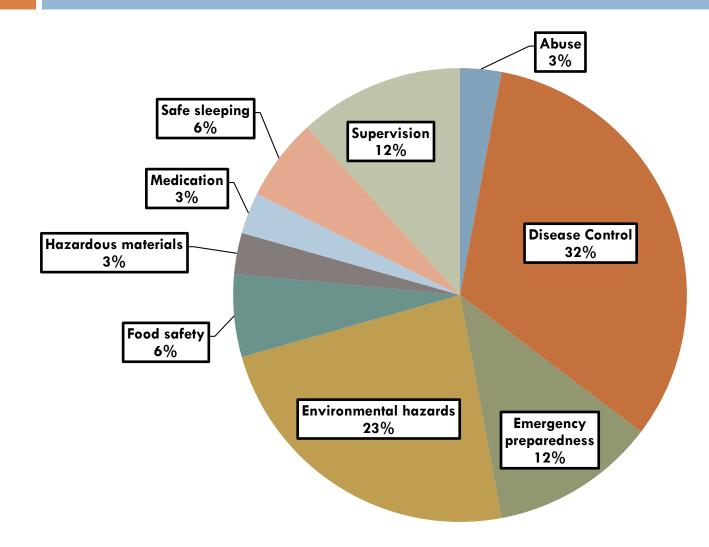


Perspectives on Issues

- Public health
- Human services
- Fire safety
- Policy



Reauthorization Issues



Disease Control

- Covering coughs and sneezes
- Hand washing
- Logging of illnesses
- Obesity
- Proper sanitizing
- Sick child policies
- Well child checks

Environmental Hazards

- Age-appropriate playground equipment
- 🗆 Lead
- Lead-based paints
- Natural elements
- Prohibited animals
- 🗆 Radon
- Sharp objects
- Upkeep and maintenance

Emergency Preparedness

- Exit signs
- Identifying information
- Smoke detectors
- Window size

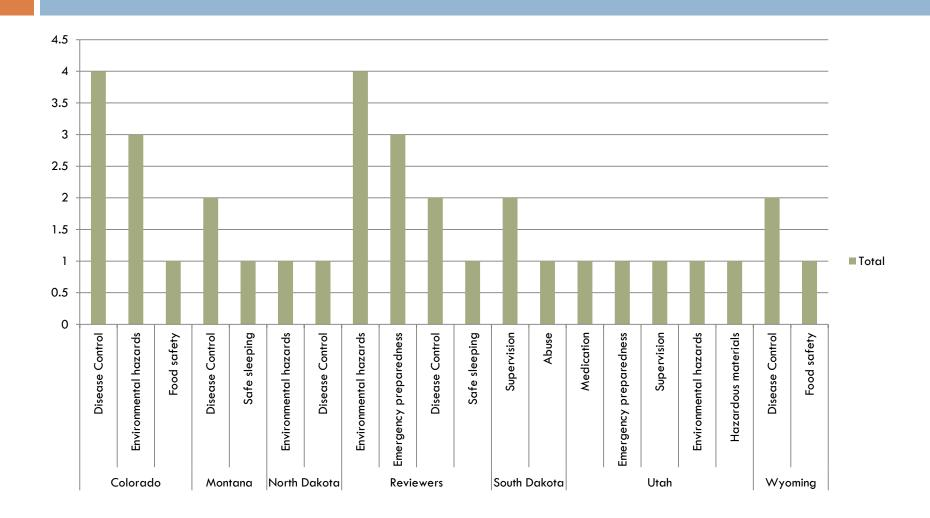


- □ Supervision
- Inappropriate staff-to-child ratios
- Line-of-sight supervision on playgrounds



- □ Food safety
- Safe sleeping
- Hazardous materials, abuse, medication

Who Said What...?



What Is Your Reality?



What is currently required by regulation?

Regulation vs. Standards

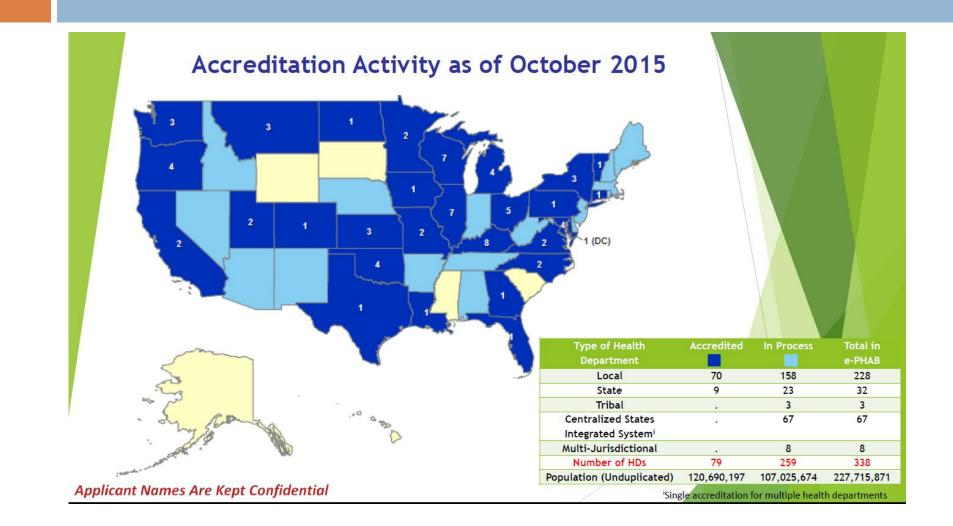
What is relevant to your center and families?

- Talk to each other
- Talk to your families
- Talk to community partners

What Can You Do?

- Plan
- 🗆 Do
- Study
- □ Act

Public Health Partners



Call me!

CONSULTING

Jeff Stoll Public Health & Environment Consulting, LLC 2383 Harmony Park Drive Westminster, CO 80234 (720) 376-8591 jeff@jeffstollconsulting.com

Call for free consultation on: ✓ Disease control and outbreak management ✓ Injury prevention ✓ Emergency preparedness

www.jeffstollconsulting.com

Questions?

CONSULTING

Jeff Stoll Public Health & Environment Consulting, LLC

2383 Harmony Park Drive Westminster, CO 80234 (720) 376-8591 jeff@jeffstollconsulting.com

Call for free consultation on: ✓ Disease control and outbreak management ✓ Injury prevention ✓ Emergency preparedness

www.jeffstollconsulting.com